

# Before returning this product to the store of purchase

#### Contact Dee Zee if you experience the following problems:

- Missing Parts
- Installation Problems/Questions
- Warranty Questions

1.800.779.2102

Hours of operation: 8am - 5pm CST, Mon-Friday

Review complete warranty policy and register your product at:

www.deezee.com



#### Dee Zee Running Board Installation Instructions

Congratulations on your purchase of a quality Dee Zee product. Dee Zee is recognized as having the highest quality running boards and accessories on the market today. We have earned this reputation by offering our customers a product they can be proud to place on their vehicles. Dee Zee meets all the criteria of manufacturing a custom-fit product which guarantees it to be the easiest product to install.

Note: Please take time to read all of the instructions before beginning this installation.

Warning! It is the sole responsibility of the vehicle owner to check for tire clearance.

Warning! It is unlawful and dangerous to ride on running boards or side box boards while vehicle is in motion.

Cleaning instructions: To maintain the finish of your Dee Zee running boards, clean with a mild detergent and use a high grade automotive type wax. DO NOT USE ABRASIVE CLEANERS ON THIS PRODUCT!

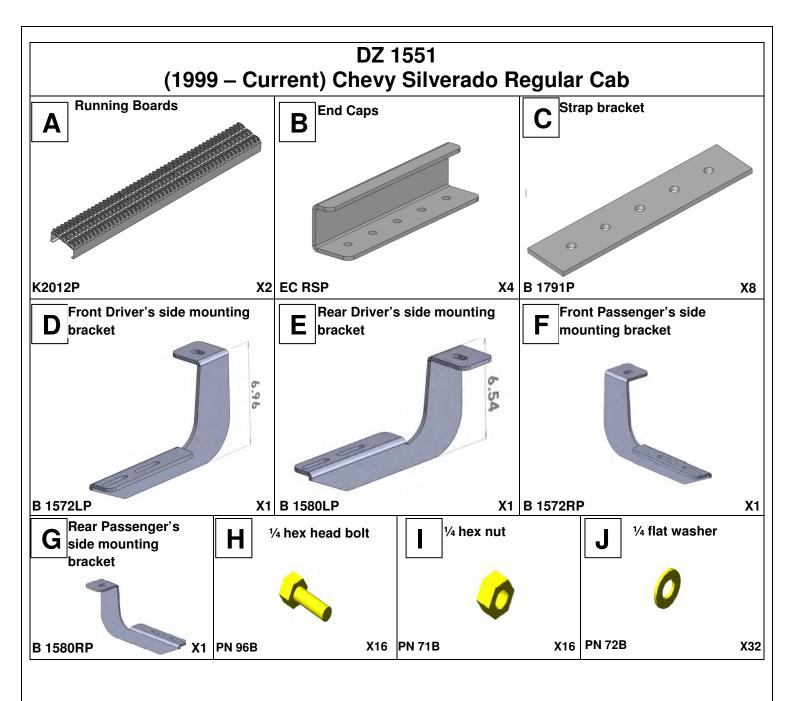
If you should happen to have any questions with this product or you have an installation question, please feel free to call us at:

1-800-779-8222

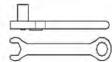
If you would like to find out more information on Dee Zee's products, please feel free to visit our website at:

WWW.DEEZEE.COM

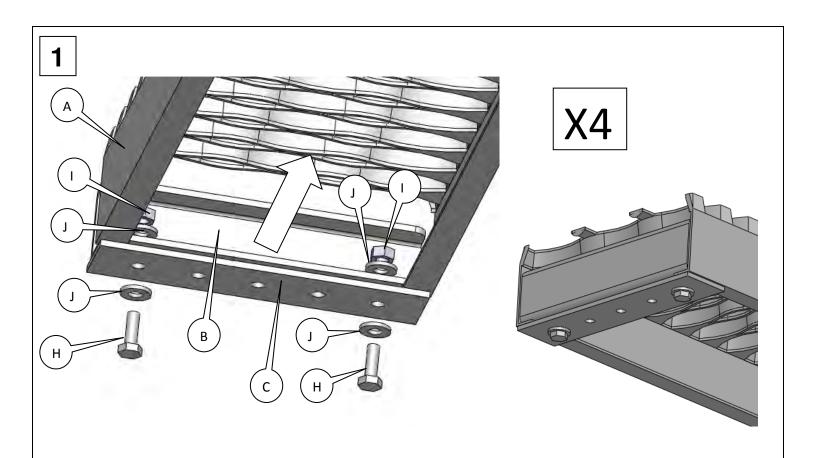
DZ 1551 11/05/09



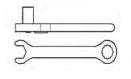
Ratchet / Wrench 7/16" 21m



DZ 1551 11/05/09



2



21m

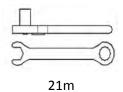
## **Front Body Mount**



Page 4 of 6

DZ 1551 11/05/09

#### **Rear Body Mount**





4

### **Front Body Mount**

(Driver Side shown)



Page 5 of 6

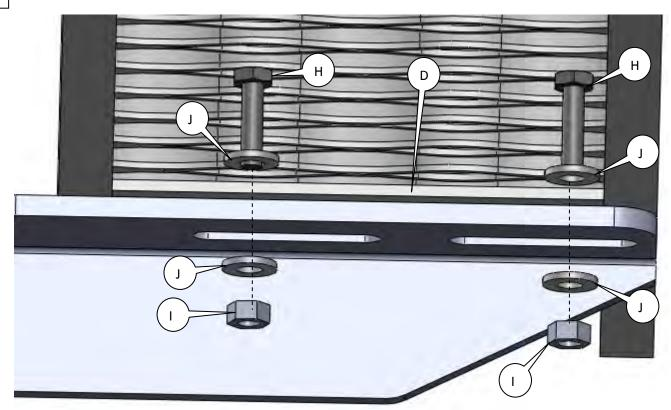
**DZ** 1551

11/05/09

## Rear Body Mount (Looking towards the front of the truck)



6



Page **6** of **6**