

FUNCTION AND STYLE FOR TODAY'S TRUCKS

INSTALLATION INSTRUCTIONS #INST077:

BACKRACK KIT #30124 / 30122TB, 30122TB31 2019 Current Chevy HD

READ THIS NOW!

Your truck should look like the one shown. If you think you are missing any parts, think that this part number is not for your truck or have any installation questions, call our customer service department at toll free:

> 800-265-8137 or locally 905 849-3633. Other ways to reach BACKRACK: Fax 905-849-4116

email: techsupport@backrack.ca



The BACKRACK is secured to your truck with a pair of "Stake Pocket Bolts" specifically designed for your make and model of truck. These bolts mount into each of the two front stake pockets. The BACKRACK assembly sits on the bed rails of your truck and is secured to these Stake Pocket Bolts. If your truck has a BEDLINER we suggest you remove it to install the Stake Pocket Bolts

PARTS LIST FOR KIT #30124

PART	DESCRIPTION	QTY	
RMB801D	Rear Mount Bracket Driver Side	1	
RMB801P	Rear Mount Bracket Passenger Side	1	
RP524D	524 Rail Plate Driver Side	1	
RP524P	524 Rail Plate Passinger Side	1	
HARDWARE BAG524			
INST075	Installation Instructions	1	
FYZ008	1/2"-20 Nylon Hex Lock Nut	2	
FYZ011	1/2" Flat Washer	2	
FYZ014	1/2"-20 x 3.25" Carrige Bolt Grade 8	2	
FYZ016	5/8"-11 Hex Nut	2	
FYZ017	5/8" Lock Washer	2	
FYZ018	5/8" Flat Washer	2	
FYZ020	3/4" Lock Washer	2	
FYZ021	3/4" Flat Washer	2	
DB9X8ET	Poly Bag	1	
SF004	Foam Pad	4	
FYZ062	3/4"-10 x 1.25" Full Thd Hex Bolt Grade 5	2	
SBY959S	Stake Bolt - Short Version	2	

PARTS LIST FOR KIT #30122TB, 30122TB31

PART	DESCRIPTION	QTY
TB503D	Toolbox Bracket Driver	1
TB503P	Toolbox Bracket Passenger	1
	OR	
TB901D	31" Toolbox Bracket Driver	1
TB901P	31" Toolbox Bracket Passenger	1
	HARDWARE BAG524	
INST075	Installation Instructions	1
FYZ008	1/2"-20 Nylon Hex Lock Nut	2
FYZ011	1/2" Flat Washer	2
FYZ014	1/2"-20 x 3.25" Carrige Bolt Grade 8	2
FYZ016	5/8"-11 Hex Nut	2
FYZ017	5/8" Lock Washer	2
FYZ018	5/8" Flat Washer	2
FYZ020	3/4" Lock Washer	2
FYZ021	3/4" Flat Washer	2
DB9X8ET	Poly Bag	1
SF004	Foam Pad	4
FYZ062	3/4"-10 x 1.25" Full Thd Hex Bolt Grade 5	2
SBY959S	Stake Bolt - Short Version	2

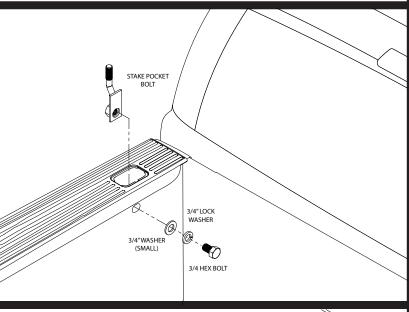
FOR MORE INFORMATION SCAN HERE!



FUNCTION AND STYLE FOR TODAY'S TRUCKS

Insert stake pocket bolt, fasten as shown with supplied bolt plate, washers and nuts.

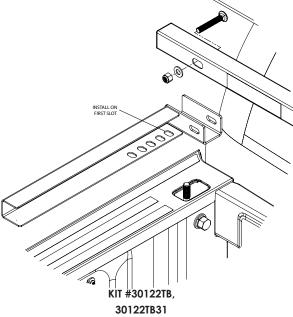
Make sure the stake pocket bolt tabs are correctly seated in slot on truck bed. Hand tighten until final step.

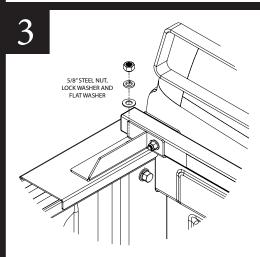


2 INSTALLON FIRST HOLE

Fasten Backrack to the Rail mount bracket, or Toolbox bracket. Finger tighten at this stage.

IMPORTANT
Install the carriage bolt as shown in the diagram with the round head closest to the cab. Failure to do so could result in damage to the cab or rear window.





KIT #30124

KIT #30124

Fasten Backrack Assembly to the Stake pocket bolt as shown.

Center the Backrack assembly on the truck and final torque all bolts starting with the nuts on the inside of the truck bed, then the rail mount or toolbox bracket and finally the main BACKRACK carriage bolt

