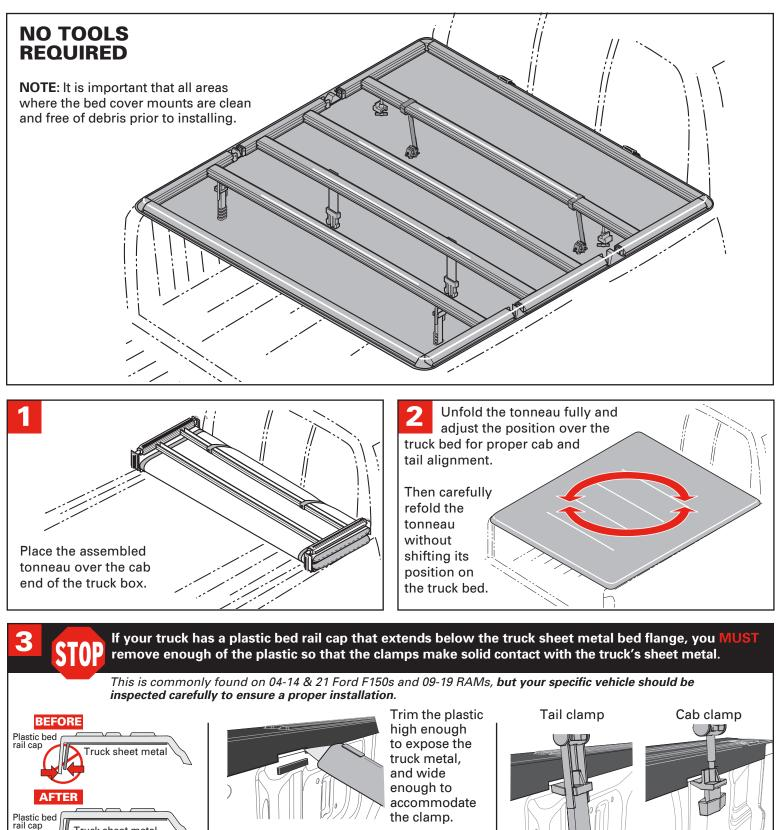


# **TRIFECTA E-SERIES INSTALLATION SHEET** Any damaged or missing parts?

Parts will be shipped to you directly. Call 800-877-2588, Mon - Fri, 8:30 a.m. - 6:00 p.m. EST

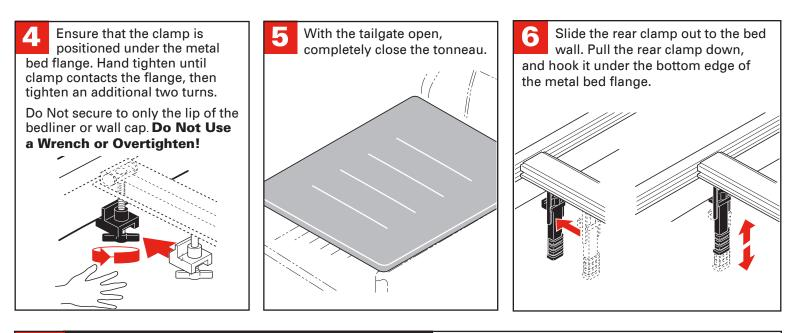


Truck sheet metal



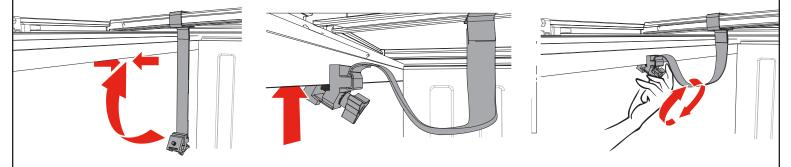
Do NOT cut into or scrape the truck bed.

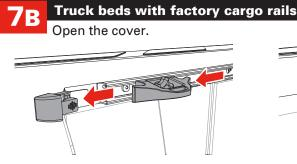




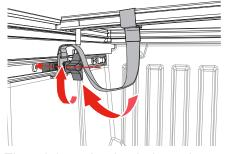
#### Truck beds with metal flanges (without cargo rails)

Open the cover. The tethers are attached to the cover bow. Attach the clamp to the metal flange of the truck bed rail and tighten the knob. Do this for both the driver and passenger side.

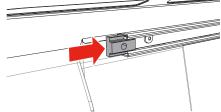




Remove the cargo rail end cap and any tie-down cleats.



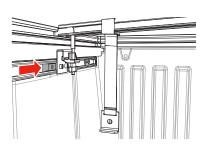
Thread the tether knob through the lock washer, through the tether bracket and into the slide block.



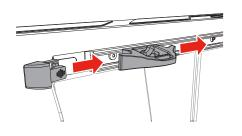
Insert the provided slide block into the cargo rail.



Tighten the knob. Do these steps for both the driver and passenger sides.



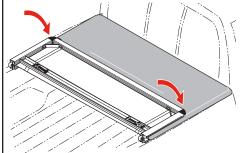
Move the slide block forward to the front bow of the cover.



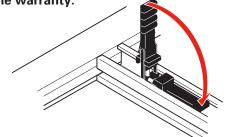
Reinstall any tie-down cleats and the end cap on both sides of the truck.

#### **DRIVING WITH THE TONNEAU OPEN**

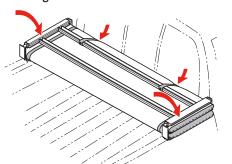
Release the rear clamps and fold the tonneau forward.



IMPORTANT: Before folding the second section of the tonneau, the rear clamps must be stowed into the rail to prevent damage to the fabric. Failure to stow the handle will puncture the tarp and void the warranty.



Fold the tonneau forward and fasten the straps in the middle section to the front rail. Check that the straps are tight.



# **IMPORTANT**

Re-tighten the front/cab clamps and tethers after the first week of driving the vehicle. Also periodically check the clamps and tethers to ensure they are secure.

**Closed/Extended Position** – Bed cover must be completely secured by all four (4) clamps. Open/Folded Position - Bed cover must be completely folded up (all panels) and secured at the cab with the provided buckles straps and with both tethers attached. **Do NOT** drive with the bed cover in a partially open position.

**NOTE**: the tarp cannot be removed from the aluminum frame. Attempting to do so will cause damage and void the warranty.




Do NOT allow the vehicle to be towed backwards without first removing the cover from the vehicle.



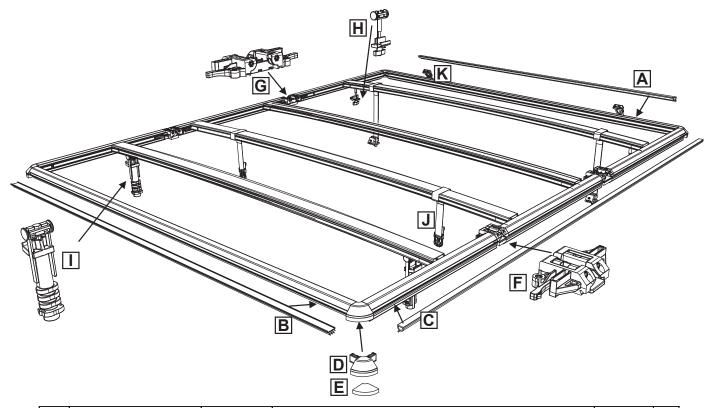
Remove any snow or foreign matter before folding the bed cover.

### **CARGO MANAGEMENT EQUIPPED TRUCKS BRACKET KIT INSTALLATION**



# **REPLACEMENT PARTS**

NOTE: To order replacement parts, it is best to contact our Customer Service Department for assistance to ensure that you get the correct part for your vehicle application. When ordering, xxx represents the 3 digit suffix, as referenced on the sales receipt or vehicle application list.



Call Out	Title	Part Number	Description	Model Year	Qty
Α	Cab Seal	32440500	1/2" D Seal (6') fits most applications		1
Α	Cab Seal	32562569	3/4" Two-fin Seal (69.5") fits Nissan Frontier applications	2005-2020	1
Α	Cab Seal	32562569	3/4" Two-fin Seal (69.5") fits Chevy Siverado/GMC applications	2019-2020	1
Α	Cab Seal	32001668	1 3/8" Foam Seal (5'5") fits Toyota Tacoma applications	2005-2015	1
Α	Cab Seal	32270600	Honda Ridgeline	2006-2020	1
В	Tail Seal	32001768	Standard Tail Fin Seal (68") fits all trucks except Toyota Tacoma		1
В	Tail Seal	32001668	1 3/8" Foam Seal (5'5") fits Toyota Tacoma applications	2005-2015	1
С	Side Seal	32520052-0	Bulb Seal (8')		1
D	Corner with Pad	4211	Corner with pad, used front or rear		2
Е	Corner Pad	4210	Pads only, used front or rear		2
F	Rear Hinge Assembly	1033			1
G	Front Hinge Assembly	1032			1
Н	Front Clamp Assembly	1034			1
	Rear Clamp Assembly	1035/1042			1
J	Tarp Tie Down Strap	54440400			1
Κ	Buckle Assembly	54440100	For Tie-down Strap		1

## LIMITED WARRANTY

#### WARRANTY COVERAGE

This truck bed cover is warrantied against defects in materials or workmanship as follows. This warranty is void if the product has been damaged in an accident, or due to neglect, unforeseeable use, improper installation, improper servicing, or other cause not arising out of defects in material or workmanship.

#### LIMITED FIVE-YEAR WARRANTY ON HARD PARTS

All hardware included with your truck bed cover, including rails, clamps and bows carry a limited warranty for five (5) years from the original date of purchase, subject to the terms below.

#### LIMITED FIVE-YEAR WARRANTY FOR FABRIC

The fabric on your truck bed cover carries a limited warranty for five (5) years from the original date of purchase, subject to the terms below.

#### WARRANTY IS NOT TRANSFERABLE

The warranty is to the initial consumer purchasing the truck bed cover and it is not transferrable to a subsequent end user. Proof of purchase may be required to enforce these warranty rights.

#### FAILURE TO FOLLOW THESE CARE AND USE INSTRUCTIONS WILL VOID THE WARRANTY

- Clean with mild automotive soap and water only.
- Use only water-based vinyl conditioners. Use of vinyl conditioners that contain silicone or petroleum (e.g., Armor All<sup>®</sup>) may crack and shrink the vinyl and will void the warranty.
- Prior to vehicle operation, all clamps and retention mechanisms must be tightly secured to the vehicle:
  - **Closed/Extended Position** Bed cover must be completely secured by all four (4) clamps.
  - Open/Folded Position Bed cover must be completely folded up (all panels) and secured at the cab with the provided buckles straps and with both tethers attached. Do NOT drive with the bed cover in a partially open position!
- The truck bed cover MUST be free of foreign material, including snow and ice, before opening.
- Rear/tailgate panel clamps must be properly stored prior to folding the cover in order to prevent damage to the fabric.
- Front/cab clamps and retention mechanisms must be checked for tightness after a week of driving following installation (or re-installation) of the truck bed cover and periodically thereafter.
- Do **NOT** allow the vehicle to be towed backwards without first removing the cover from the vehicle.

#### WARRANTY PERFORMANCE

If all warranty conditions are met, a defective truck bed cover, tarp, or hardware component will either be repaired or replaced (at our option). We reserve the right, for any warrantied return, to substitute a newer model of bed cover having similar form and function, to offer a warranty discount on an entire replacement system, and/or provide remedies other than those mentioned in this document.

#### WARRANTY PROCESS

A Return Authorization number must be obtained from our Customer Service Department prior to returning any product. We may require the original item to be returned postage prepaid for final determination. Shipping charges will apply for any repair or replacement. Other than postage or shipping charges, no charge will be made for repair or replacement under this warranty.

This warranty gives you specific legal rights. As a consumer, you may also have additional rights and remedies under the laws of your state.

# SOMETHING DAMAGED? MISSING PARTS?

# CALL US FIRST 800-877-2588

WE CAN HELP YOU QUICKLY AND EASILY OVER THE PHONE

# RAPID RESPONSE OVERNIGHT DELIVERY

Experienced Customer Service staff are available to answer all your truck bed cover questions

CUSTOMER SERVICE 8:30 TO 6:00 EST, MONDAY - FRIDAY

Tonno Model:		
Purchase Date:		
Lot Code: Lot code can be found on underside of cover.		

