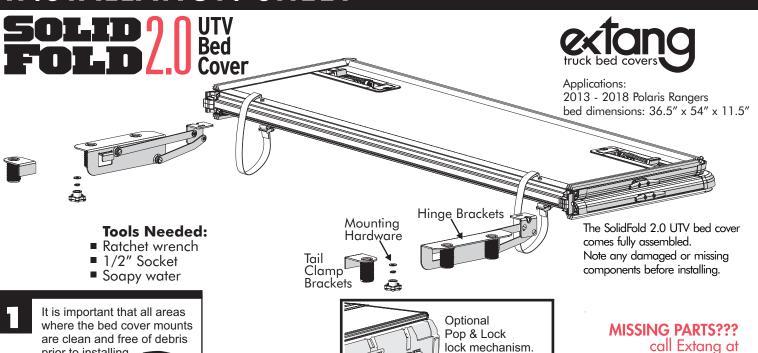
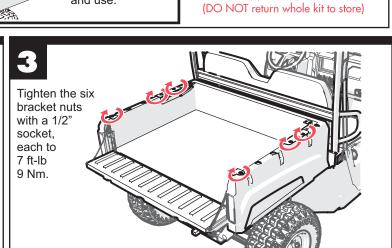
# **INSTALLATION SHEET**

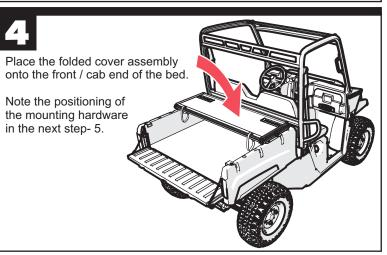


NOTE: Spray a soapy Insert the hinge water solution bracket into the into the bed 2nd and 3rd bed holes and on the plugs wall holes, facing toward the cab as shown. Insert the tail clamp bracket Tailgate into the last bed wall hole, as shown. Both sides.



1-800-877-2588

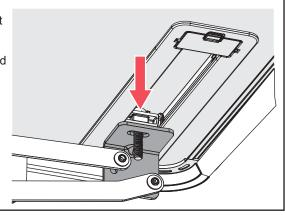
Any required parts will be shipped to you directly.



The threaded bolt included with the cover assembly should be inserted into the forward hinge bracket as shown, one on each side.

Refer to the supplemental sheet

for instructions and use.



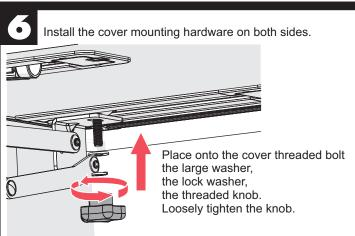
**Extang Corporation** 5400 S. State Road Ann Arbor, MI 48108 734-677-0444, Fax: 734-677-8409

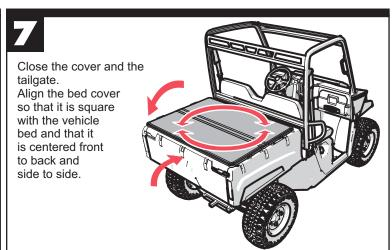
prior to installing.

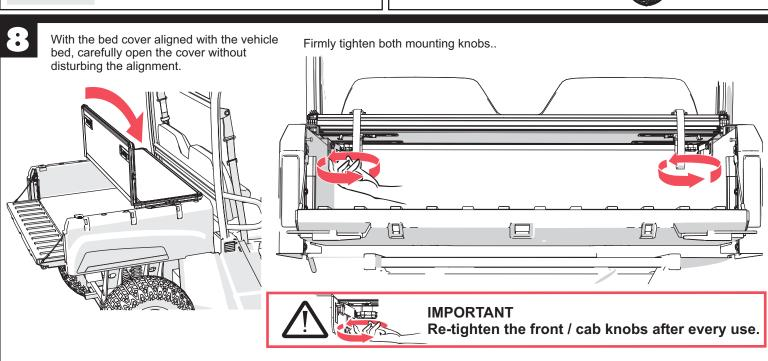


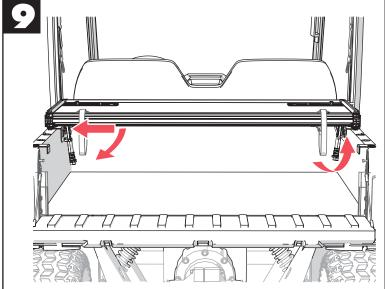
### TRUCK HERO

Item No. 31830030-30 7.18 DD © Extang, Corp., 2018. Printed in USA

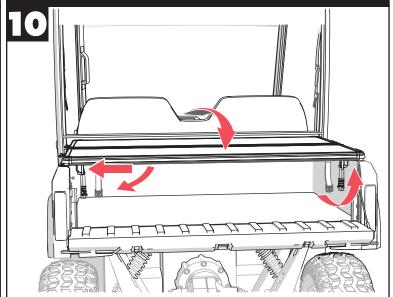




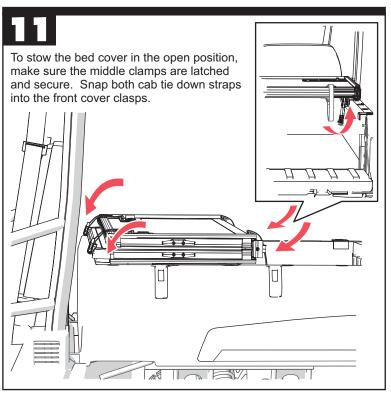


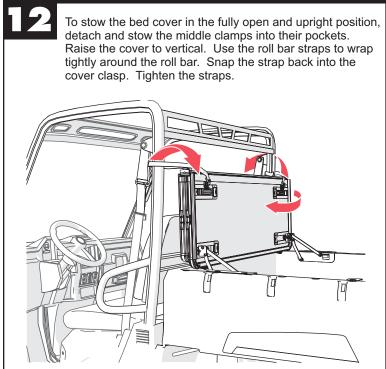


Rotate the middle clamps down from their stowed positions. Slide the clamps out toward the vehicle bed. Pull down on the clamps and swing them under the lip of the hinge bracket flanges.



Fully close the cover. Rotate the tail clamps down from their stowed positions. Slide the clamps out toward the vehicle bed. Pull down on the clamps and swing them under the lip of the tail bracket flanges.

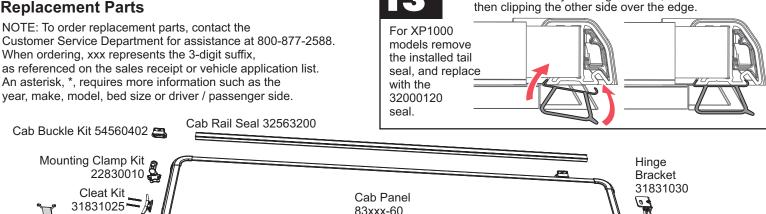


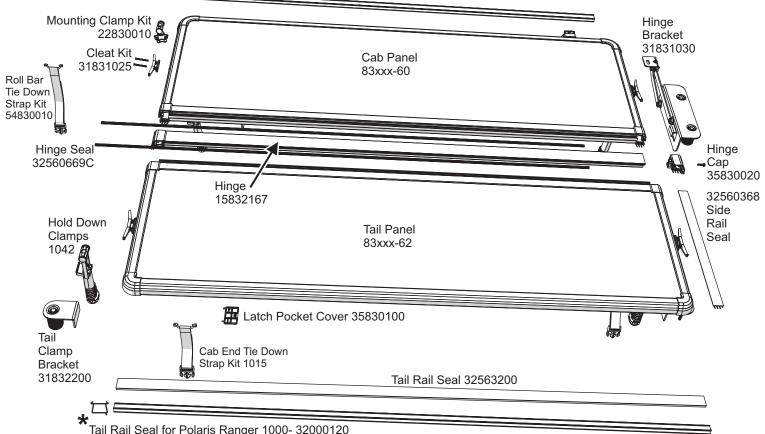


Install the seal by hooking one side,

### **Replacement Parts**

NOTE: To order replacement parts, contact the Customer Service Department for assistance at 800-877-2588. When ordering, xxx represents the 3-digit suffix, as referenced on the sales receipt or vehicle application list. An asterisk, \*, requires more information such as the







## **EXTANG LIMITED WARRANT**

#### **WARRANTY DURATION**

Extang offers 90 days of coverage from the date of purchase. Warranty is limited to original purchaser of bed cover and is nontransferable.

#### WARRANTY CONDITIONS

This warranty is against defective materials and workmanship. The warranty is void if the product has been damaged by accident, unreasonable use, neglect, improper service/installation/removal, modifications, normal wear and tear or other causes not arising out of defective materials or workmanship. Consequential and incidental damages are not covered under this warranty.

#### **WARRANTY EXCLUSION**

- Warranty is void if defect in materials and workmanship is not reported in writing within 90 days purchse.
- Warranty does not cover the cost of shipping, including the cost of returning the product for warranty service or inspection.
- Warranty does not cover scratches and dents to bed cover. Nor is damage covered from weight exceeding the noted maximum, or if it is not evenly distributed.
- Warranty will be void if shipping damage is not reported in writing within 3 business days of purchase.

#### THE FOLLOWING CONDITIONS WILL ALSO VOID THE WARRANTY

- DRIVING WITH PANELS OPEN OR IMPROPERLY SECURED Prior to vehicle operation, clamps must be tightly secured so that clamp lip tightly grips the inner side of installation brackets.
- OPEN POSITION: tonneau must be completely folded and secured with BOTH buckles and front panel clamps secured. With all panels secured vehicle may be driven at full speed. Two Panels Position Opentonneau must be secured with both buckles around the roll cage. Do not drive more than 10 mph with cover in the Two Panel Open position.
- CLOSED POSITION: Tonneau must be completely flat and secured at all 4 clamps.
- Top of tonneau MUST be free of foreign material including snow and ice before opening panels or severe damage may result.
- Do NOT tow or trailer the UTV with tonneau cover installed on the UTV.
- Load and weight limits: Max weight for the top of the cover is 250 lbs evenly distributed, do not put a large source of weight on the cover if not evenly distributed.
- Only use rubber bungee or standard bungee cords for attachment to tie down cleats DO NOT use ratchet straps for attachment to tie down cleats

#### **PERFORMANCE**

Provided all warranty conditions are met Extang, will either repair or replace (at Extang's option) the product or component. Extang may require the original item to be returned postage prepaid for final determination. Extang reserves the right to substitute and offer the respective warranty discount on an entire replacement system or provide other remedies than those listed in this warranty for discontinued product or other reasons. A return authorization number must be obtained from our customer service department prior to returning any product. Shipping charges will apply for any repair or replacement. This warranty gives you specific legal rights and you may also have other legal rights which vary from state to state.

#### **WARRANTY CONTACT**

Please refer to the parts diagram and contact Extang Customer Service at 800-877-2588 or warranty@extang.com to have a specialist assist you with the correct part for your Extang bed cover and for warranty service.

