

Ford F150 Headache Rack Product Number: HR2009 Application: 2015 Ford F150

SAFETY

Your safety and the safety of others is very important.

- In order to help you make informed decisions about safety, we have provided installation instructions and other information.
- These instructions alert you to potential hazards that could hurt you or others.
- Please do a job safety analysis (JSA) before each task to identify potential hazards for your situation and remove/protect against them.
- You must use your own good judgment, and take your time.

Read and understand all safety precautions and instructions before installing this product.

THIS PRODUCT IS FOR OFFROAD USE ONLY. ALL LIABILITY FOR INSTALLATION AND USE RESTS WITH THE OWNER.

CARELESS INSTALLATION AND OPERATION CAN RESULT IN SERIOUS INJURY OR EQUIPMENT DAMAGE.

Injury hazard

Failure to observe these instructions could lead to severe injury or death
--

Always remove jewelry and wear eye protection.				
Always use extreme caution when jacking up a vehicle for work. Set emergence				
brake and use tire blocks. Locate and use the vehicle manufacturers designated				
lifting points. Use jack stands.				
Always use appropriate and adequate care in lifting components into place.				
Always insure components will remain secure during installation and operation				
Always wear safety glasses when installing this kit. A drilling operation wi				
cause flying metal chips. Flying chips can cause serious eye injury.				
Always use extreme caution when drilling on a vehicle. Thoroughly inspect the				
area to be drilled (on both sides of material) prior to drilling, and relocate any				
objects that may be damaged.				
Always use extreme caution when cutting and trimming during fitting.				
Always tighten all nuts and bolts securely per installation instructions.				
Always route electrical cables carefully. Avoid moving parts, components that				
become hot and rough or sharp edges.				
Always insulate and protect all exposed wiring and electrical terminals.				
Always perform regular inspections and maintenance on mounts and				
related hardware.				



Ford F150 Headache Rack Product Number: HR2009 Application: 2015 Ford F150

I. Overview

Congratulations on your new purchase of the industries' best and most stylish Headache Rack available for the 2015 Ford F150! This rack has been **engineered** for strength.

Your Headache Rack was designed in 3-D from digitized data, CNC laser cut, fabricated, and powder coated... all in the U.S.A.

Enjoy the fit and finish of a quality Headache Rack from Fab Fours Inc.





Ford F150 Headache Rack Product Number: HR2009 Application: 2015 Ford F150

II. Tools Required

- 11/16", 5/8" Wrenches
- 11/16", 5/8" Sockets and Drivers
- ½" Drill Bit

III. Kit Contents

	QTY	DESCRIPTION	FAB FOURS PART NUMBER
	x 1	2015 F-150 Headache Rack	HR2009
	x 1	HR2009 Driver Side Bracket	20884
	x 1	HR2009 Passenger Side Bracket	20885
	x 1	HR2009 Backer Plate	20529
HW	x 1	HR2009 Hardware Kit	50026-HW
NOTATION .	x 1	HR2009 Instruction Manual	HR2009-IM




Ford F150 Headache Rack Product Number: HR2009 Application: 2015 Ford F150

IV. Installation

A. Install the brackets to the bed as shown below. Place nut plate inside bed rail. Thread the 7/16" bolt into nut plate, leaving it hand tight. (If bed cap does not have opening, lift bed cap carefully to access the opening.)


B. With bracket installed to the bed sides install selftapping screws into top of truck bed.

C. Complete Steps A and B for both sides.






Ford F150 Headache Rack Product Number: HR2009 Application: 2015 Ford F150



C. Install the rack over the top of the mounts. Attach with 7/16" Hardware.





Ford F150 Headache Rack Product Number: HR2009 Application: 2015 Ford F150

V. Maintenance/Care


☐ Periodically check and tighten all nuts.

☐ Stripped, fractured, or bent bolts or nuts need to be replaced.

VI. Contact Information

Fab Fours Inc. Phone (866)-385-1905 1312 Camp Creek Rd. Fax (866)-574-1424

Lancaster, SC 29720 Email Support@fabfours.com



More than expected... Better than expected