

Ford Super Duty Headache Rack Product Number: HR2012

Application: 2017 Ford Super Duty

SAFETY

Your safety and the safety of others is very important.

- In order to help you make informed decisions about safety, we have provided installation instructions and other information.
- These instructions alert you to potential hazards that could hurt you or others.
- Please do a job safety analysis (JSA) before each task to identify potential hazards for your situation and remove/protect against them.
- You must use your own good judgment, and take your time.

Read and understand all safety precautions and instructions before installing this product.

THIS PRODUCT IS FOR OFFROAD USE ONLY. ALL LIABILITY FOR INSTALLATION AND USE RESTS WITH THE OWNER.

CARELESS INSTALLATION AND OPERATION CAN RESULT IN SERIOUS INJURY OR EQUIPMENT DAMAGE.

Injury hazard

Failure to observe these instructions could lead to severe injury or death
--

Always remove jewelry and wear eye protection.
Always use extreme caution when jacking up a vehicle for work. Set emergence
brake and use tire blocks. Locate and use the vehicle manufacturers designated
lifting points. Use jack stands.
Always use appropriate and adequate care in lifting components into place.
Always insure components will remain secure during installation and operation
Always wear safety glasses when installing this kit. A drilling operation will
cause flying metal chips. Flying chips can cause serious eye injury.
Always use extreme caution when drilling on a vehicle. Thoroughly inspect th
area to be drilled (on both sides of material) prior to drilling, and relocate any
objects that may be damaged.
Always use extreme caution when cutting and trimming during fitting.
Always tighten all nuts and bolts securely per installation instructions.
Always route electrical cables carefully. Avoid moving parts, components that
become hot and rough or sharp edges.
Always insulate and protect all exposed wiring and electrical terminals.
Always perform regular inspections and maintenance on mounts and
related hardware.



Ford Super Duty Headache Rack Product Number: HR2012

Application: 2017 Ford Super Duty

I. Overview

Congratulations on your new purchase of the industries' best and most stylish Headache Rack available for the 2017 Ford Super Duty! This rack has been **engineered** for strength.

Your Headache Rack was designed in 3-D from digitized data, CNC laser cut, fabricated, and powder coated... all in the U.S.A.

Enjoy the fit and finish of a quality Headache Rack from Fab Fours Inc.





Ford Super Duty Headache Rack

Product Number: HR2012

Application: 2017 Ford Super Duty

II. Tools Required

- 11/16", 5/8" Wrenches
- 11/16", 5/8" Sockets and Drivers
- ½" Drill Bit

III. Kit Contents

	QTY	DESCRIPTION	FAB FOURS PART NUMBER
	x 1	2017 For Super Duty Headache Rack	HR2012
	x 1	HR2012 Driver Side Bracket	21177
	x 1	HR2012 Passenger Side Bracket	21178
	x 1	HR2012 Backer Plate	20523
IW	x 1	HR2012 Hardware Kit	50026-HW
NOTATIONS	x 1	HR2012 Instruction Manual	HR2009-IM

Note: Images shown may not reflect the actual product.



Ford Super Duty Headache Rack Product Number: HR2012


Application: 2017 Ford Super Duty

IV. Installation

A. Install the brackets to the bed as shown below. Place nut plate inside bed rail and ¼" spacer between bracket and truck bed. Thread the 7/16" bolt into nut plate, leaving it hand tight. (If bed cap does not have opening, lift bed cap carefully to access the opening.)

B. With bracket installed to the bed sides install selftapping screws into top of truck bed.


C. Complete Steps A and B for both sides.






Ford Super Duty Headache Rack

Product Number: HR2012 Application: 2017 Ford Super Duty



C. Install the rack over the top of the mounts. Attach with 7/16" hardware.





Ford Super Duty Headache Rack

Product Number: HR2012 Application: 2017 Ford Super Duty

V. Maintenance/Care


☐ Periodically check and tighten all nuts.

☐ Stripped, fractured, or bent bolts or nuts need to be replaced.

VI. Contact Information

Fab Fours Inc. Phone (866)-385-1905 2213 Industrial Park Road Fax (866)-574-1424

Lancaster, SC 29720 Email Support@fabfours.com



More than expected... Better than expected