

I-SHEET NUMBER: INST-00160 PART NUMBER: GFC19RC-TX PRODUCT: GROWLER RUNNING BOARD APPLICATION: 2019 CHEVY/GM 1500 REG CAB

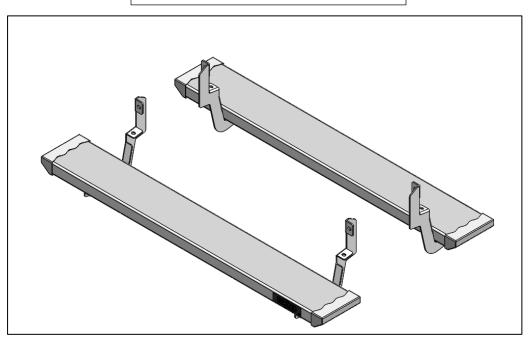
HARDWARE DESCRIPTION		QTY.
HWKT-00234X		
FLBW-	M8-1.25 X 30MM CLASS 8.8	
	FLANGE CAP	8
00894	SCREW W/WASHER	
FLHB-	3/8"-16 X 1" GRADE 5 HEX	0
00688	SERRATED FLANGE BOLT	8

PARTS INCLUDED	
Running Boards	
Rocker Panel mounting Brackets	
Threaded clamp plates	





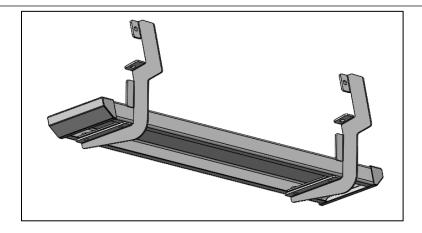
DO NOT USE IMPACT TOOLS



<u>Step 1:</u> Remove factory-running bards if equipped and discard. You will see the 8mm threaded mounts in the body.

Step 2: Starting with the driver's side, install the (x2) rocker panel mounting brackets to the factory attachment points using the supplied M8X30mm Hex Cap Bolt with washer and leave loose at this time.

<u>Step 3</u>: Set running board along the top of the two brackets and center along the cab front/back.

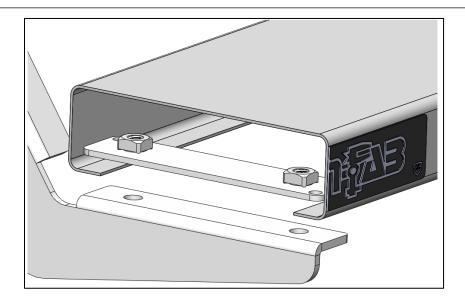


<u>Step 4:</u> Insert the supplied threaded brackets (x2) inside the running board lip over the top of each bracket.

<u>Step 5:</u> With the supplied 3/8" x 1" hex bolts, secure each mounting location and leave loose.

<u>Step 6</u>: After finial adjustment, tighten all running board threaded mounts.

<u>Step 7:</u> Next, adjust rocker panel brackets so the running board is level with body of the vehicle and tighten all factory-mounting locations.



<u>Step 8</u>: Re-peat with passenger side.