

PART NUMBERS: T074RSP, T072LRSP, T071MRSP

PRODUCT: **RSP BUMPER** 

APPLICATION: 07-13 TUNDRA


Parts Included:	Qty
MRSP Bumper	1
Hardware Pack:	
Uses Factory hardware	



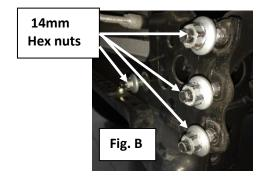
## **INSTRUCTIONS:**

NOTE: Carefully read entire instructions toughly before attempting to install this part


Step 1: Remove factory bumper. Start by removing the front fender splash guard (both sides). Fig A



<u>Step 2:</u> Unplug factory fog lights and sensors. Next, remove the (4) 14mm hex nuts (both sides) from the frame studs and set aside. This hardware will be re-used in the installation. *Fig. B* 



Step 3: Carefully pull bumper straight forward and away to remove from vehicle and set aside. Fig. C



**Step 4:** Install MRDS bumper to factory mounting studs and loosely fasten with the 14mm hex nuts that were removed step 2.

**Step 5:** After finial adjustment, tighten all hardware to factory specs. Your install is now complete.