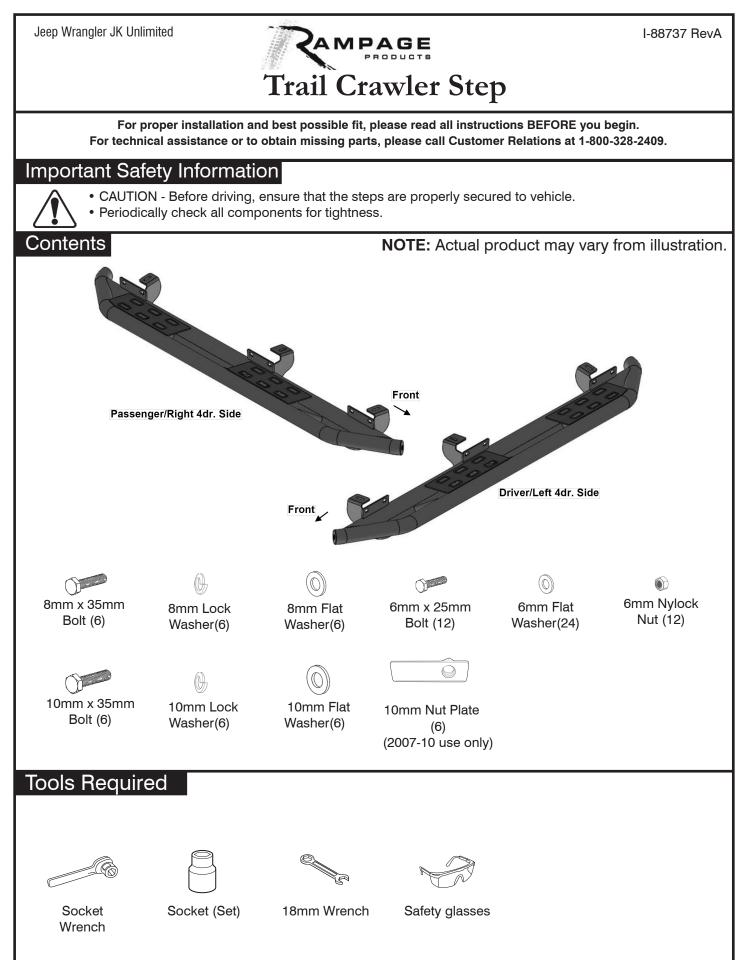
# Installation Instructions



### Installation

1 Start installation on the passenger side of the vehicle. Locate the (3) factory pairs of mounting holes along the pinch weld, (Figure 5). The mounting brackets on the Trail Crawler attach to the holes in the pinch weld and the small hole directly behind the pinch weld.

Determine if the vehicle has an open floor panel, (2007-10, Figure 1), or threaded holes in the floor panel, (2010-15, Figure 2), for the top tab on the Bracket.

Vehicles with open mounting locations along floor panel:


- a. Move to the front pair of holes in the pinch weld. Locate the mid point between the two holes, (Figure 3). nsert (1) 10mm Nut Plate into the large square opening in the floor panel, (Figures 4A & 4B). Line up the threaded nut with the small hole directly in line with the mid point, (Figure 3).
- b. b. Repeat to install the 10mm Nut Plate as required in any/all locations.

#### Figure 1

Figure 3

2


2007-10 driver side front mounting location




## Figure 2

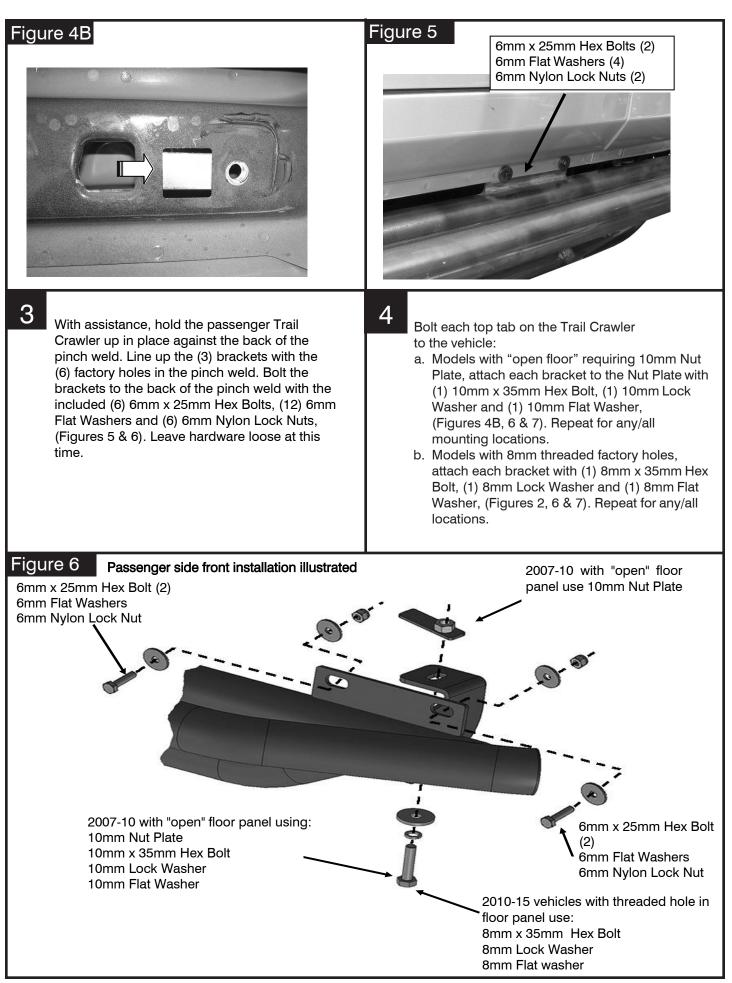
Example of 2010-15 "closed" floor panel with 8mm threaded hole-10mm Nut Plate not required

Vehicles with threaded hole in body panel use:



2007-10 driver side rear mounting location pictured from below. Locate the holes in the pinch weld first to determine correct mounting hole for 10mm Nut Plate





5

Level and adjust the Trail Crawler and tighten all hardware.

6

Repeat Steps 2-6 for driver side Trail Crawler installation.

#### Figure 7

Passenger side front installation illustrated





Complete Installation

# Care and Cleaning

• Rampage products are built to last; any detergent you use to wash your vehicle is sufficient to clean the bumper. Do not use any harsh abrasive detergents. Periodically check and lubricate moving parts.

# **Congratulations!**

You have purchased one of the many quality Rampage branded products offered by Lund International. We take the utmost pride in our products and want you to enjoy years of satisfaction from your investment. We have made every effort to ensure that your product is top quality in terms of fit, durability, finish and ease of installation.



The material that your product is made from can be recycled. Please also consider recycling the packaging that your product came in.



800-328-2409 • Visit us at Rampageproducts.com © 2018 Lund Motion Products, Inc. All rights reserved. Rampage Products™ is a trademark of Lund Motion Products, Inc.

