ROUGH COUNTRY

POLARIS 2013-19 Ranger Front Coils

Thank you for choosing Rough Country for all your vehicle needs.

Please read instructions before beginning installation. Check the kit hardware against the kit contents shown below. Be sure you have all needed parts and know where they go.

If question exist, please call us @1-800-222-7023. We will be happy to answer any questions concerning this product. Check all fasteners for proper torque. Check to ensure for adequate clearance between all components. Periodically check all hardware for tightness.

Kit Contents:

Front Coils x2

Tools Needed:

15mm Socket/Wrench Coil clamp/compressor




Torque Specs:

Size	Grade 5	Grade 8	Size	Class 8.8	Class 10.9
5/16"	15 ft/lbs	20ft/lbs	6MM	5ft/lbs	9ft/lbs
3/8"	30 ft/lbs	35ft/lbs	8MM	18ft/lbs	23ft/lbs
7/16"	45 ft/lbs	60ft/lbs	10MM	32ft/lbs	45ft/lbs
1/2"	65 ft/lbs	90ft/lbs	12MM	55ft/lbs	75ft/lbs
9/16"	95 ft/lbs	130ft/lbs	14MM	85ft/lbs	120ft/lbs
5/8"	135ft/lbs	175ft/lbs	16MM	130ft/lbs	165ft/lbs
3/4"	185ft/lbs	280ft/lbs	18MM	170ft/lbs	240ft/lbs



INSTALLATION INSTRUCTONS


- 1. Jack up the front of the vehicle and place jack stands under frame.
- 2. Remove the front wheels.
- 3. Remove the upper strut using a 15mm wrench. See Photo 1.
- 4. Remove the lower strut using a 15mm socket/wrench. See Photo 2.






5. Use a coil clamp to remove the upper spring seat from the factory coil and remove the factory coil. Slide the RC coil over the strut with the tighter wound section at the top and use the spring clamp to install the upper spring seat.
See Photo 3 and Photo 4.


NOTE: If installing both the Front and Rear Coils, the Front coils are shorter.





- 6. Install the lower strut using stock hardware. See Photo 5.
- 7. Install the upper strut using stock hardware. **See Photo 6**.





By purchasing any item sold by Rough Country, LLC, the buyer expressly warrants that he/she is in compliance with all applicable, State, and Local laws and regulations regarding the purchase, ownership, and use of the item. It shall be the buyers responsibility to comply with all Federal, State and Local laws governing the sales of any items listed, illustrated or sold. The buyer expressly agrees to indemnify and hold harmless Rough Country, LLC for all claims resulting directly or indirectly from the purchase, ownership, or use of the items.