

POLARIS 2019-20 RZR XP 1000 Half Front Windshield

Thank you for choosing Rough Country for all your vehicle needs.

Please read instructions before beginning installation. Check the kit hardware against the kit contents shown below. Be sure you have all needed parts and know where they go.

If question exist, please call us @1-800-222-7023. We will be happy to answer any questions concerning this product. Check all fasteners for proper torque. Check to ensure for adequate clearance between all components. Periodically check all hardware for tightness.

KIT CONTENTS: Windshield x1 Upper Seal x1 Lower Seal x1 Straps x2




Torque Specs:					
Size	Grade 5	Grade 8	Size	Class 8.8	Class 10.9
5/16"	15 ft/lbs	20ft/lbs	6MM	5ft/lbs	9ft/lbs
3/8"	30 ft/lbs	35ft/lbs	8MM	18ft/lbs	23ft/lbs
7/16"	45 ft/lbs	60ft/lbs	10MM	32ft/lbs	45ft/lbs
1/2"	65 ft/lbs	90ft/lbs	12MM	55ft/lbs	75ft/lbs
9/16"	95 ft/lbs	130ft/lbs	14MM	85ft/lbs	120ft/lbs
5/8"	135ft/lbs	175ft/lbs	16MM	130ft/lbs	165ft/lbs
3/4"	185ft/lbs	280ft/lbs	18MM	170ft/lbs	240ft/lbs



INSTALLATION INSTRUCTONS

- 1. Remove the protective covering from the windshield. See Photo 1.
- 2. Locate the supplied lower windshield seal and install onto the bottom of the windshield. See Photo 2.






4. Install the windshield onto the UTV. See Photo 4.









- 5. NOTE: How the strap is wrapped behind the pin. See Photo 5.
- 6. Install the 2 straps into the opening in each corner of the windshield. See Photo 6.








- 7. Wrap the strap behind the pin in the outer portion of the strap. See Photo 7.
- 8. Tuck the strap into the windshield. See Photo 8.






9. Pull the outer windshield mount tight laying the strap into the opening in the windshield. **See Photo 11.** 10. Secure by finishing the wrap around the strap. **See Photo 10.**





11. Repeat steps 8-11 to secure the remaining straps. See Photo 11.







By purchasing any item sold by Rough Country, LLC, the buyer expressly warrants that he/she is in compliance with all applicable, State, and Local laws and regulations regarding the purchase, ownership, and use of the item. It shall be the buyers responsibility to comply with all Federal, State and Local laws governing the sales of any items listed, illustrated or sold. The buyer expressly agrees to indemnify and hold harmless Rough Country, LLC for all claims resulting directly or indirectly from the purchase, ownership, or use of the items.

