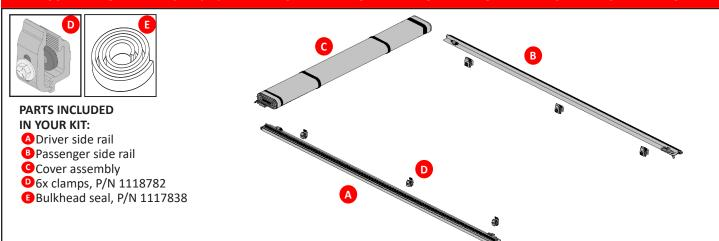
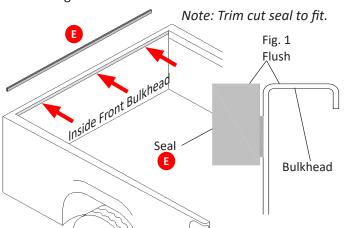
NISSAN FRONTIER 2022 and NEWER SIDE RAIL CLAMPING AND BULKHEAD SEAL INSTALLATION

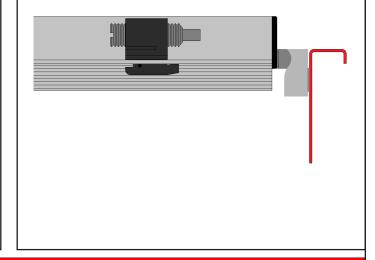


Follow these instructions to install cab weather seal, side rail clamps, and cab header on your 2022 or newer Nissan Frontier pickup. Refer to Owner's/Operating Manual for complete installation instructions.

Weather Seal installation: Install weather seal "E" to the inside front bulkhead, covering full width (see below). Align top edge of seal flush with top edge of bulkhead, see fig.1. Slowly peel backing and press seal against bulkhead.



2 Side Rail Installation: Position side rails "A" and "B" against cab weather seal as shown below. See Owner's/Operating Manual for complete instructions.



If your Nissan Frontier has Utility Rails, follow step 3 to succesfully clamp the side rails to the trucks box.

